Iran Human Papillomavirus and Related Cancers, Fact Sheet 2023 (2023-03-10)



I. Key data on HPV and HPV-related cancers



Iran has a population of 33.5 million women ages 15 years and older who are at risk of developing cervical cancer. Current estimates indicate that every year 1056 women are diagnosed with cervical cancer and 644 die from the disease. Cervical cancer ranks as the 14th

most frequent cancer among women in Iran and the 10th most frequent cancer among women between 15 and 44 years of age. About 2.8% of women in the general population are estimated to harbour cervical HPV-16/18 infection at a given time, and 58.6% of invasive cervical cancers are attributed to HPVs 16 or 18.

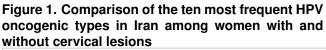
Table 1. Crude incidence rates of HPV-related cancers

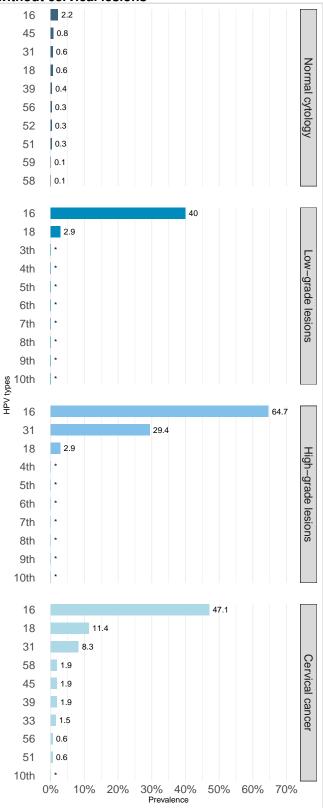
	Male	Female
Cervical cancer	-	2.54
Anal cancer	0.29	0.16
Vulva cancer	-	0.11
Vaginal cancer	-	0.10
Penile cancer	0.11	-
Oropharyngeal cancer	0.18	0.12
Oral cavity cancer	1.43	1.28
Laryngeal cancer	4.53	1.19

Table 2. Burden of cervical cancer

	Incidence	Mortality
Annual number of new cases/deaths	1056	644
Crude rate	2.54	1.55
Age-standarized rate	2.33	1.52
Cumulative risk 0-74 years (%)	0.25	0.17
Ranking of cervical cancer (all years)	14th	12th
Ranking of cervical cancer (15-44 years)	10th	10th

	No. Tested	% (95% CI)
HPV 16/18 prevalence:		
Normal cytology	1417	2.8 (2.1-3.8)
Low-grade cervical lesions	35	42.9 (28.0-59.1)
High-grade cervical lesions	34	67.6 (50.8-80.9)
Cervical cancer	333	58.6 (53.2-63.7)





Iran Human Papillomavirus and Related Cancers, Fact Sheet 2023 (2023-03-10)



II. Complementary data on cervical cancer prevention

Table 4. Factors contributing to cervical cancer (co-factors)

Smoking prevalence (%) [95% UI], women	0.8 [0.5-1]
Total fertility rate (live births per women)	1.6
• · · · · ·	
Hormonal contraception use (%)	15.1
HIV prevalence (%) [95% UI] (15-49 years)	<0.1 [<0.1 -0.1]

Table 5. Sexual behaviour

MEN		
	Percentage of 15-year-old who have had sexual ntercourse	-
R	Range of median age at first sexual intercourse	-
WOM	EN	
	Percentage of 15-year-old who have had sexual ntercourse	-
R	Range of median age at first sexual intercourse	-

Table 6. HPV vaccine introduction

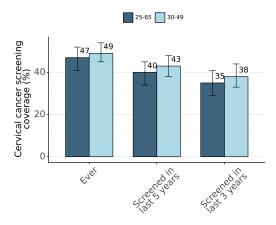
HPV coverage - last dose (%)

Females	
HPV vaccination programme	Not Available/Not Introduced
Year of introduction	-
Year of estimation	-
HPV coverage – first dose (%)	-
HPV coverage – last dose (%)	
Males	
HPV vaccination programme	Not Available/Not Introduced
Year of introduction	-
Year of estimation	-
HPV coverage – first dose (%)	-

Table 7. Cervical screening practices and recommendations

mendulions	
Existence of official national rec-	Yes
ommendations	
Starting year of recommendations	2018
Active invitation to screening	No
Screening ages (years), pri-	30-49 (HPV test, 10
mary screening test used, and	years)
screening interval or frequency of	
screenings	

Figure 2. Estimated coverage of cervical cancer screening in Iran*



* Estimated coverage and 95% confidence interval in 2019

Contact information:

ICO/IARC HPV Information Centre Institut Català d'Oncologia Avda. Gran Via de l'Hospitalet, 199-203 08908 L'Hospitalet de Llobregat (Barcelona, Spain) info@hpvcentre.net

www.hpvcentre.net