Greece Human Papillomavirus and Related Cancers, Fact Sheet 2023 (2023-03-10)



I. Key data on HPV and HPV-related cancers



Greece has a population of 4.60 million women ages 15 years and older who are at risk of developing cervical cancer. Current estimates indicate that every year 697 women are diagnosed with cervical cancer and 282 die from the disease.

Cervical cancer ranks as the 10th most frequent cancer among women in Greece and the 3rd most frequent cancer among women between 15 and 44 years of age. About 2.8% of women in the general population are estimated to harbour cervical HPV-16/18 infection at a given time, and 52.3% of invasive cervical cancers are attributed to HPVs 16 or 18.

Table 1. Crude incidence rates of HPV-related cancers

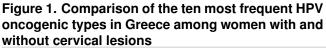
0013		
	Male	Female
Cervical cancer	-	13.1
Anal cancer	1.21	1.58
Vulva cancer	-	3.20
Vaginal cancer	-	0.28
Penile cancer	1.90	-
Oropharyngeal cancer	1.11	0.40
Oral cavity cancer	7.84	3.81
Laryngeal cancer	14.4	1.41

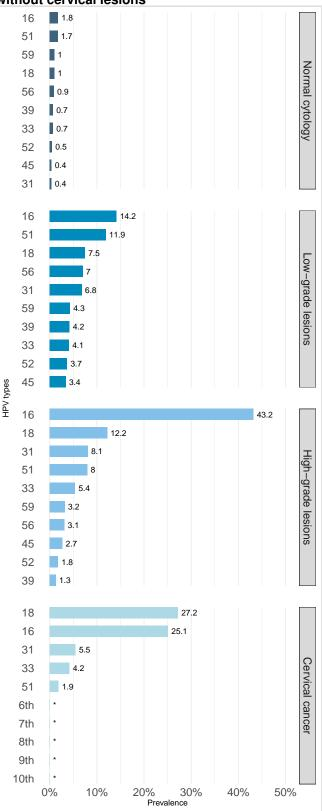
Table 2. Burden of cervical cancer

	Incidence	Mortality
Annual number of new cases/deaths	697	282
Crude rate	13.1	5.31
Age-standarized rate	8.05	2.23
Cumulative risk 0-74 years (%)	0.77	0.23
Ranking of cervical cancer (all years)	10th	12th
Ranking of cervical cancer (15-44 years)	3rd	3rd

Table 3. Burden of cervical HPV infection Greece

	No. Tested	% (95% CI)
HPV 16/18 prevalence:		
Normal cytology	6506	2.8 (2.4-3.2)
Low-grade cervical lesions	1983	21.7 (19.9-23.6)
High-grade cervical lesions	368	55.4 (50.3-60.4)
Cervical cancer	331	52.3 (46.9-57.6)





Greece Human Papillomavirus and Related Cancers, Fact Sheet 2023 (2023-03-10)



II. Complementary data on cervical cancer prevention

 Table 4. Factors contributing to cervical cancer (co-factors)

Smoking prevalence (%) [95% UI], women	32 [21.8-43.7]
Total fertility rate (live births per women)	1.3
Hormonal contraception use (%)	4.80
HIV prevalence (%) [95% UI] (15-49 years)	- [—]

Table 5. Sexual behaviour

MEN	
Percentage of 15-year-old who have had sexual intercourse	35.0
Range of median age at first sexual intercourse	13.0 - 17.6
WOMEN	
Percentage of 15-year-old who have had sexual intercourse	17.0
Range of median age at first sexual intercourse	14.5 - 22.8

Table 6. HPV vaccine introduction

Year of estimation

HPV coverage - first dose (%)

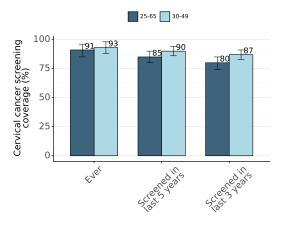
HPV coverage - last dose (%)

Females	
HPV vaccination programme	Introduced
Year of introduction	2008
Year of estimation	2021
HPV coverage – first dose (%)	-
HPV coverage – last dose (%)	-
Males	
HPV vaccination programme	Not Available/Not Introduced
Year of introduction	-

Table 7. Cervical screening practices and recommendations

incitations	
Existence of official national rec-	Yes
ommendations	
Starting year of recommendations	2018
Active invitation to screening	No
Screening ages (years), pri- mary screening test used, and screening interval or frequency of screenings	>=18 (cytology, 1 year); 21-60 (HPV test, 5 years)

Figure 2. Estimated coverage of cervical cancer screening in Greece*



* Estimated coverage and 95% confidence interval in 2019

Contact information:

ICO/IARC HPV Information Centre Institut Català d'Oncologia Avda. Gran Via de l'Hospitalet, 199-203 08908 L'Hospitalet de Llobregat (Barcelona, Spain) info@hpvcentre.net

www.hpvcentre.net